

Today Tomorrow Together

Community capacity and cohesion

Update June 2019

challenges

Community capacity and cohesion

Community capacity and cohesion priorities from community consultation, statistics, profiling and mapping of services and organisations

summary document

Craigs a

Craigsfarm, promotion,

branding, marketing required



Communication between organisations



Not enough involvement from younger sections of the community



Potential competition between

organisations and services from individuals and resentment

between agencies and active

Unable to have a place to hold classes meetings, events in a safe welcoming place for our most vulnerable tenants and to our wider community



The capacity to support vulnerable groups in

evenings and weekends



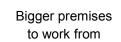
Improvement in partnership working



Need to engage with the community (schools)



Access to the daisy and or venue in Craigshill







Collaborative practice

Community links Difficulty getting through council reports 85 pages-



Services fire fighting due to social



ABCD mapping



Not engaging those that may live in Craigshill work elsewhere and ten not to utilise local



Unaware of everyone's

services and what everyone



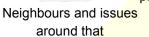




Expectations of patients in the social

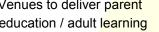


Sound and safe place to work from

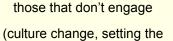




Venues to deliver parent education / adult learning



Space for community art



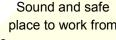
Robust system to work with

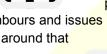


Engaging with schools, nurseries and the Daisy-GP

Lack of good quality hub









Community capacity and cohesion

- Litter, bins and dog fouling
- Streets, Forth Drive & Letham Primary School
- Tired buildings and pathways
- Antisocial behaviour drinking, drugs, youths
- Lighting
- services feel they are just treading water
- Organisations not talking to one another
- Sharing what's going on
- Coordination of activities
- Safe place
- Residents involvement in community



Litter, bins and dog fouling

Key Issues /needs identified:	
Current position:	Outcome:
	To improve the streets, and spaces of buildings, underpasses, roads, green areas in order to improve residents overall health, mental health and well being.
Baseline evidence and measures	Local Plan outcome indicators
	Short term: community involvement Medium term:

How this fits into:

WLCPP Anti poverty strategy 2018-23 'Taking Action for Change'			
Targeting services to reduce inequalities			
Shifting resources upstream to deliver preventable measures			
• Ensuring that we obtain the maximum impact for our expenditure			



Bins, dog fouling and litter

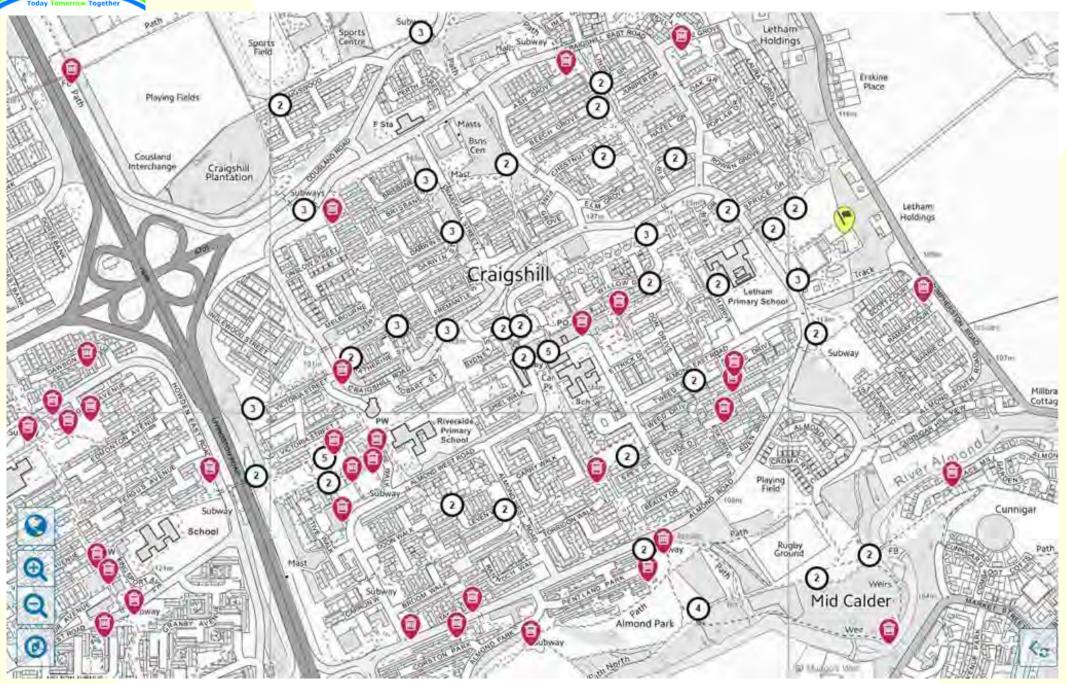
Outcome required	What do we need to do	How are we going to do it	What do we need (resources) to do it	Who is going to do it	Timeframe	How will we know we are succeeding? out- come indicator/outputs
	Bins usage maximised and emptied accord- ingly	Get map of where bins are located and what kind From map find out how often bins are emptied	Maps	Reg officer/ NETS	December 2018	Maps produced
		Work with community to identify if bins on maps are correct - audit	Maps and Volunteers	/green space group/		Reg group and volunteers verified and audit bin locations and how often they are emptied
No litter or dog foul- ing on the streets		Identify from community bin hot spots Lighting maps	Maps from street lights	Craigsfarm/young people/dog walkers/ school walk/ walk to services and facilities	May 2019	Reg group working with dog walkers to identify popular dog walking routes - seasonal
		Work with community to identify dog walking routes seasonal	Engagement with dog walkers	Street lighting officer		Reg group working with community to identify main walking routes through the area – sea- sonal
		Main routes, hot spots	Walking routes, cy- cling routes Main pathways			
	Education in place on litter and dog fouling	Work with enforcers on an educational package				



Bins, dog fouling and litter

Outcome required	What do we need to do	How are we going to do it	What do we need (resources) to do it	Who is going to do it	Timeframe	How will we know we are succeeding? out- come indicator/outputs
		Electronic road signage to remind drivers of littering and fly tipping		Reg officer/NETS/ Roads		Clear signage through Livingston on litter and fly tipping displayed
No litter or dog foul- ing on the streets	Develop an organic model of supporting and promoting resi- dents take positive action on litter	Regular community litter picks through the area Promotion in advance of area to be done, leaflet through doors, FB cam- paign, local award for best street		Com Council/NETS/ REG/		Regular coordinated litter picks throughout hot spots of Craigshill
	Litter picks	Link better with communi- ty activity ie west Lothian litter pickers	Arrange meeting with Jason Wilcox	Com Reg	April– May 2019	Meeting undertaken and fed back at Green- space group
	Develop early inter- vention prevention models	Electronic signage on road signs prevention message	Message roads sign- age WLC	Com Reg	April 2019	Electronic Road signage campaign
No fly tipping						

Mapping: bins



Transf@rm Craigshill

Action: bins




Transform Craigshill



Action: litter picks

We organised local litter picks in advance of community events .







Streets, Forth Drive and Letham PS area

Key Issues /needs identified: Forth Drive, Flats area, dampness, antisocial behaviour, litter, fly tipping, dog fouling, gardens, shrubbery overgrown, security of flats, flats overall maintenance, evidence of drug use, bin issues, dog poo trampled on feet into playgroup

Current position:	Outcome:
The flats have a number of landlords and mainly private rented. Building maintenance is required to secure buildings on doors and prevent individuals and bulky items, which in one block has already resulted in a fire. Identified drug use in another stairwell and the electrical box exposed. Guttering and some pipe work require maintenance	
Baseline evidence and measures	Local Plan outcome indicators
	Short term:
	Medium term:

How this fits into:

١	WLC	CPP Anti poverty strategy 2018-23 'Taking Action for Change'	
•	•	Targeting services to reduce inequalities	
•	Shifting resources upstream to deliver preventable measures		
•	•	Ensuring that we obtain the maximum impact for our expenditure	



Streets, Forth Drive &Letham PS area

Outcome required	What do we need to do	How are we going to do it	What do we need (resources) to do it	Who is going to do it	Timeframe	How will we know we are succeeding? out- come indicator/outputs
Communities are organised and have capacity to work together to address common themes and priori- ties	Engage residents Set up a residents association	Forth Drive: Work with the residents and tenants to identify need Work through Aims and objectives, con- stitution Identify Key partners		Almond housing Residents/ tenants Landlords Craigshill Com- munity Council Youth Action Pro- ject		Constitution in place Regular meetings held Agreed Actions being undertaken and delivered
	the landlords working together to improve the se- curity and care and maintenance of the flats	Work with the land- lords to address maintenance and se- curity issues		WLC, Landlords registrations, en- vironmental health		
		To work on a solution to the overflowing and unsightly bins that looks onto Letham Primary School in Forth Drive	Budget WLC Agreement on land from Almond Housing	Forth Drive ten- ants association WLC Waste ser- vices		Communal bins are in situ, maintained and used appropriately

Tired buildings, pathways and unkept hedges

Key Issues /needs identified: care and maintenance	
Current position:	Outcome:
	Local Plan outcome indicators
	Short term:
	Medium term:
How this fits into:	

How this fits into:

WLO	CPP Anti poverty strategy 2018-23 'Taking Action for Change'		
Targeting services to reduce inequalities			
Shifting resources upstream to deliver preventable measures			
•	Ensuring that we obtain the maximum impact for our expenditure		



Tired buildings, pathways, unkept hedges

Outcome required	What do we need to do	How are we going to do it	What do we need (resources) to do	Who is going to do it	Timeframe	How will we know we are succeeding? outcome indicator/outputs
Bushes and hedges are trimmed regular- ly and kept at a manageable level Buildings are up- graded and utilised to the best for com- munity benefit		Map who owns the land Work with key land owners and volun- teers to identify key areas taking into ac- count seasons, wildlife walking routes etc	Volunteers Rangers Almond housing Greenspace members Forth river fisheries Joggers/walkers Dog walkers Young people School walk Walk to facilities sand services	Brian Crystal/ Greenspace/REG Garden angels? YAP Almond Housing Hobart st Com Garden Rangers service WLC grounds	August 2019	




Action: Tired buildings, pathways, unkept hedges



Looking at ways to promote the Tower public house through its architectural interest within the brutalist period





Anti social behaviour (drinking, drugs, youths)

Key Issues /needs identified:	
Current position:	Outcome:
youths congregating in large numbers setting fires and causing anti social behaviour within the Almond park area. Police called, Fire	Residents feel safe going about their business in the streets and open spaces
Officer assaulted, concerns over young people safety with alcohol	Young people use open spaces and streets appropriately and use the spaces and streets positively
	No issues arise at Local Area Committees or equivalent structures
Baseline evidence and measures	Local Plan outcome indicators
Issues raised in Police and Fire reports with youth antisocial behaviour at the East Livingston and East Calder Local Area Committee (March 2019)	Short term: plan produced and implemented , services and organisations working collaboratively to address the issues Medium term:

How this fits into:

WLCPP Anti poverty strategy 2018-23 'Taking Action for Change'
Targeting services to reduce inequalities
• Shifting resources upstream to deliver preventable measures
Ensuring that we obtain the maximum impact for our expenditure

Transform Craigshill



Anti social behaviour (drinking, drugs, youths)

Outcome required	What do we need to do	How are we going to do it	What do we need (resources) to do it	Who is going to do it	Timeframe	How will we know we are succeed- ing? outcome indicator/outputs
Individuals feel safe walking in the streets and open spaces	Bring all services and community together to re- solve the issues	EVA organised		Police scotland YAP, Green space Young people Dog walkers Elected members Fire Service, NETS , com Reg	April 2019	EVA report produced with actions attached
		Pruning undertaken of foliage and remov- al of damaged pic- nic benches		NETS– woodlands team	June 2019	
	EVA findings actioned	Addressed at the TAC group with ac- tions		Police, Fire, YAP	May 2019	Members of the TAC with actions
		YAP Street work ser- vices directed to problematic areas for		YAP	May 2019	Yap re directing young people through intervention and diversion
		Fire service undertak- ing positive engage- ment non incident engagement		Fire	May 2019	Young people developing relation- ships with Fire services
		Fire & Police under- taking a social media campaign raising awareness		Fire/Police WLC/ com regen	June 2019	Leaflet promoted through WLC and local Social media, as posters,
		Follow up interven- tion visits to known young people		Police/YAP		on plazma screens and leaflets for community to see. Visits undertaken

Action: Anti social behaviour

Working with Police Scotland & Fire Scotland we developed promotional materials to promote periodically at key times ie school summer holidays



Rubbish and Refuse Fires

There are approximately 22,000 outdoor fires each year in Scotland which require our emergency attendance and approximately 50% of all these outdoor fires involve refuse. rubbish and fly-tipped materials.

ou can help prevent rubbish fires by following our advice:

- Store your rubbish in a secure area if possible
- your garage and shed locked as well as your home
- Keep all flammable liquids locked away

- Consider Installing security lighting outside
- Be alert to strangers laitering in your street and call the police if strangers are loitering for some time
- Report any build-up of rubbish to your Local Authority or community fire station. This will help ensure it can be removed and prevent fires
- Report any fly-fipping direct to your Local Authority or to the National Dumb Dumpers Stop line on: 0845 230 40 90
- Warn other people if a fire breaks out. Then get out, stay out and call the fire and rescue service out by ringing 999

Remember not to: Allow rubbish to block escape route:

- Store rubbish by doors, windows or any other openings
- Store bins or sacks up against your home as fire can quickly spread to buildings
- Overfill your bin or leave rubbish around it
- Smoke in or around storage areas
- Put bins out for emptying until the day your refuse is collected
- Fly-tip materials or leave rubbish to build up outdoors - it could start a fire
- Accept deliberately fire-setting in your community. It's a crime that threatens lives - report it to the police

Please be careful and considerate when disposing of your refuse and recycling If a crime is being committed, or is about to be committed, or if there is a risk of serious injury, or if the fire and rescue service is needed, call 999.



Fire services wrote articles for the en aet out, stay out and call the void tackling the fire. local press and to go out through WLC social media and Police

Maximising community assets

Key Issues /needs identified:					
Current position:	Outcome:				
Baseline evidence and measures	Local Plan outcome indicators				
	Short term:				
	Medium term: .				

How this fits into:

WLCPP Anti poverty strategy 2018-23 'Taking Action for Change'		
g services to reduce inequalities		
resources upstream to deliver preventable measures		
that we obtain the maximum impact for our ture		
g s Teso tho		



Maximising community assets

Outcome required	What do we need to do	How are we going to do it	What do we need (resources) to do	Who is going to do it	Timeframe	How will we know we are succeeding? outcome indicator/outputs
Increased involvement with residents in community events	Promotion Working collabo- ratively	Develop a calen- dar of events; an app	Time funding	Craigshill resi- dent s		
Services work bet- ter together to maximise local re- sources for the benefit of Craigshill commu- nity	Identify gaps and duplication	Reduce duplication of services redirect resources to gaps in services		all		
Training providers accessing venues to deliver training	Identify current provision	Map current venues and find out what is available? Cost of venues? Current barriers?				